# Wireless Keypad 2GIG-PAD1-345

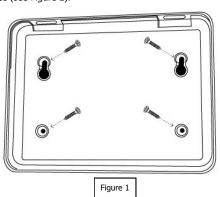


## **Operating Instructions**

The 2GIG-PAD1-345 is a Wireless Keypad with stay and away arming options as well as fire and panic emergency functions.

#### **Installation & Mounting Guidelines**

- Simultaneously press both tabs on top of the keypad to separate mounting plate from main keypad.
- 2. Place mounting plate in desired location and ensure the plate is level (see *Figure 1*).
- Secure the mounting plate with 4 screws in the provided holes (see Figure 1).
- Reattach main keypad by inserting bottom portion first, folding upward and snapping into place (see Figure 2).



# **Programming**

For programming details, refer to your 2GIG Installation & Programming Instructions.

# **Battery Installation & Replacement**

Use only the recommended replacement batteries (see Specifications).

To install or replace the battery, do the following:

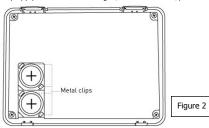
- 1. Remove keypad from mounting plate (see *Installation & Mounting Guidelines*).
- Place a small flathead screwdriver in the slot between the metal clip (see Figure 2) and the battery and twist the screwdriver slightly while holding back one of the black plastic edges holding the battery.
- 3. Insert the replacement battery with the + sign facing out. (see Figure 2)
- 4. Verify programming and RF communication with the panel. (see *Programming*).

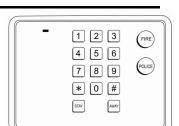
WARNING! The polarity of the battery must be observed, as shown (see *Figure 2*). Improper handling of lithium batteries may result in heat generation, explosion or fire, which may lead to personal injuries. Replace only with the same or equivalent type of battery as recommended by the manufacturer. (see *Specifications*)

**Batteries must not be recharged, disassembled or disposed of in fire.** Disposal of used batteries must be made in accordance with the waste recovery and recycling regulations in your area.

Keep away from small children. If batteries are swallowed, promptly see a doctor.

**California Only:** This Perchlorate warning applies only to Manganese Dioxide Lithium cells sold or distributed ONLY in California, USA. Perchlorate Material-special handling may apply. See <a href="https://www.dtsc.ca.gov/hazardouswaste/perchlorate">www.dtsc.ca.gov/hazardouswaste/perchlorate</a>.





### **Specifications**

Wireless Signal Range 750 ft., open air, with 2GIG Wireless Alarm Control Panel Code Outputs Key press 0-9; \*; #; STAY; AWAY; FIRE; POLICE

Transmitter Frequency 345.000 MHz (crystal controlled)

Transmitter Frequency Tolerance  $\pm$  15 kHz Transmitter Bandwidth  $\pm$  24 kHz

Modulation Type Amplitude Shift Keying—On/Off Keying (ASK-OOK)
Unique ID Codes Over one (1) million different code combinations

Supervisory Interval 70 minutes

Peak Field Strength Typical 50,000 uV/m at 3m

Dimensions (WxHxD) 5.73 x 4.25 x 1.00 in. (14.6 x 0.8 x 2.5 cm)

Weight (including battery & bracket) 7.75 oz. (219.7 g)

Housing Material ABS plastic and poly-carbonate Color White with gray trim
Operating Temperature 32° to 120°F (0° to 49°C)

Relative Humidity 5-95% Non-Condensing

Battery (installed) Two (2) Panasonic CR2032, 3VDC, 225 mAh or equivalent Lithium coin batteries

Battery Life 5 years

Regulatory Listing(s) ETL, FCC Part 15, Industry Canada

Warranty\* Two (2) years

Included Accessories Four (4) Phillip's head screws, four (4) plastic wall anchors

#### FCC COMPLIANCE STATEMENT\*

This device complies with FCC Rules and Regulations as Part 15 devices, as well as Industry Canada Rules and Regulations. Operation is subject to the following two conditions:

- 1. This device may not cause harmful interference.
- 2. This device must accept any interference received, including interference that may cause undesired operation.

Note: Changes or modifications to the device may void FCC compliance.

FCC ID: WDQ-PAD1345

Industry Canada ID: 7794A-PAD1345

\*For more warranty and compliance information, visit our website (www.2gig.com).

